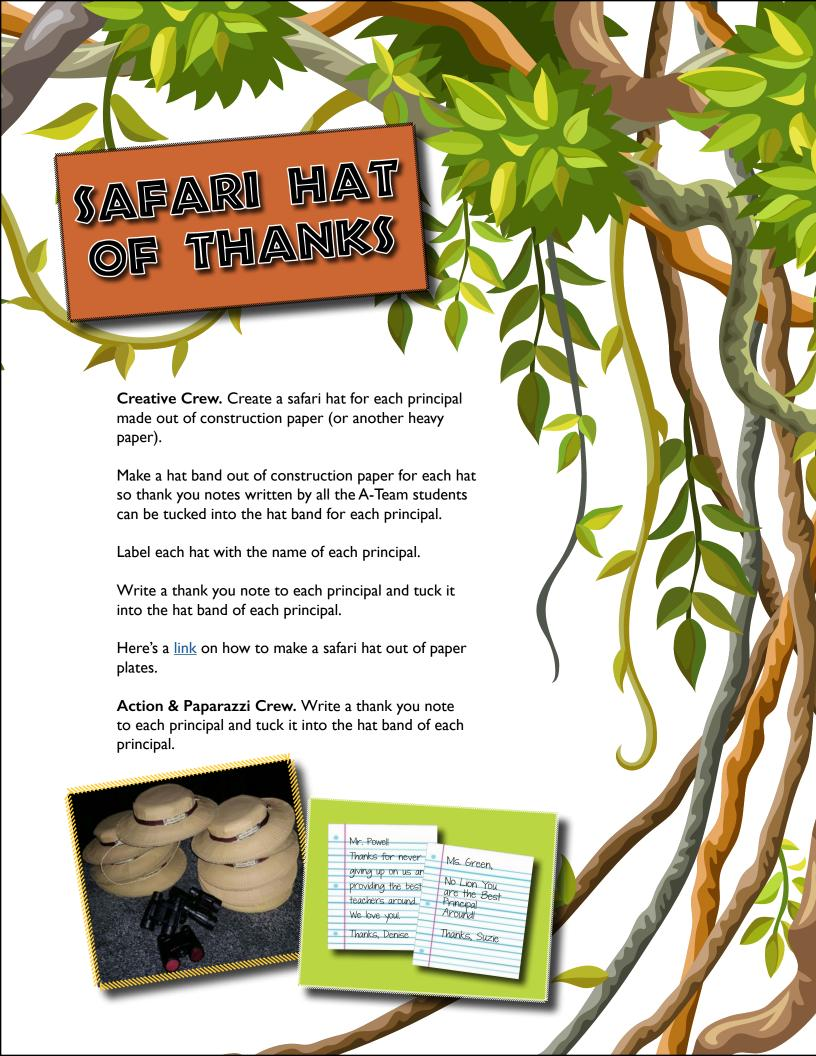
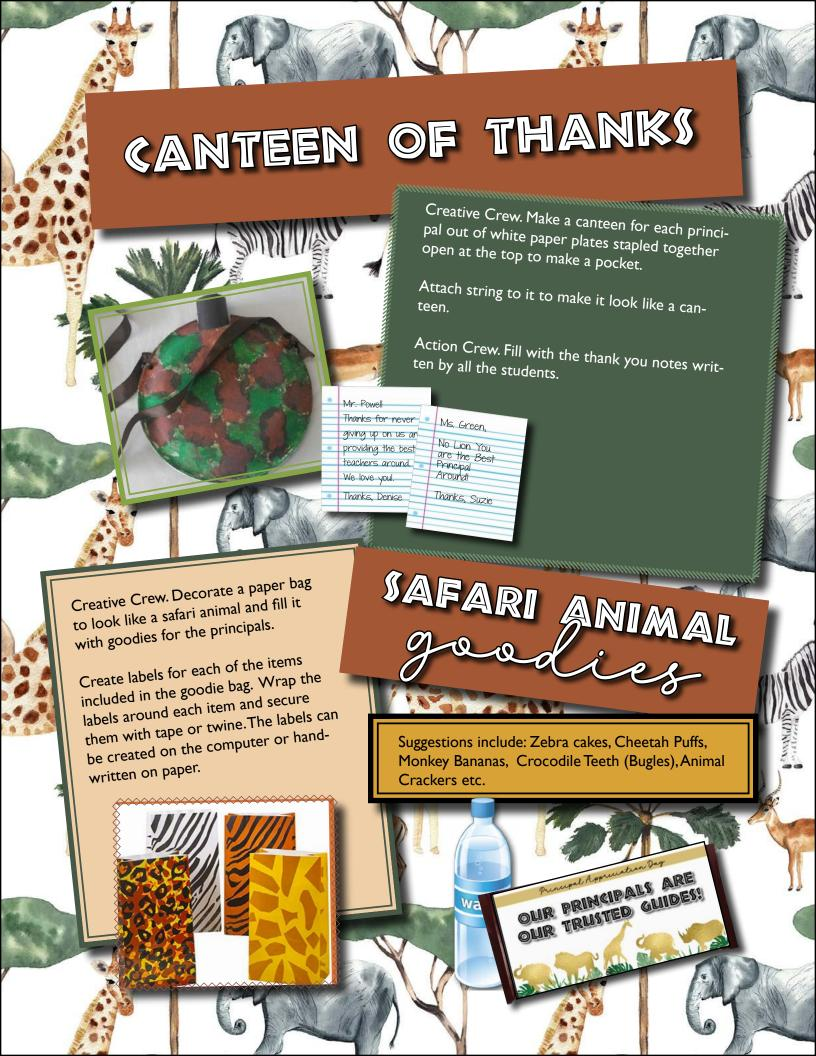


- Create a goody bag for each principal. See Safari Animal Goodies for ideas.
- 2. Make signs and posters to honor the principals using the Safari theme and display them in the school.
- Create a canteen for each of the principals with paper plates. See Canteen of Thanks for ideas.
- 4. Create a safari hat for each of the principal out of cardboard or paper plates. See Safari Hat of Thanks for ideas.
- Create a pair of binoculars for the principals to use on the presentation day.
- Create animal faces for each of the students honoring the principals on their special day.
- 7. Create a side of the car for the safari tour for the principals and have students hold it while walking around with the principals behind it as though they are riding in the jeep.
- 8. Write notes of thanks to put on the band of the safari hat to present to the principals on the appreciation day.
- 9. Participate in Safari Adventure Presentation, if possible.









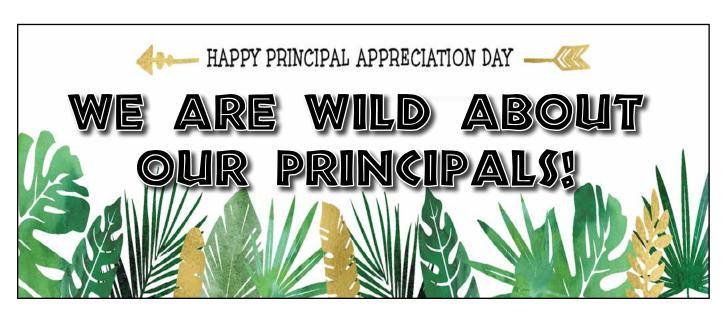


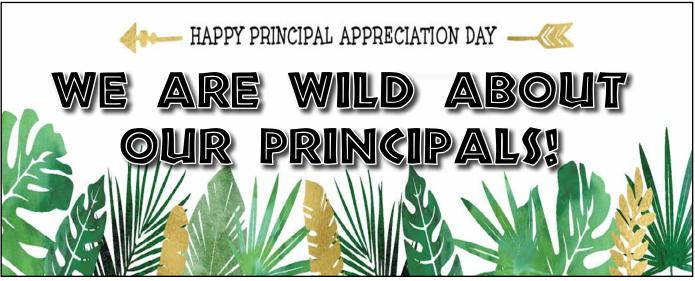
NO "LION" OUR PRINCIPALS ARE THE BEST

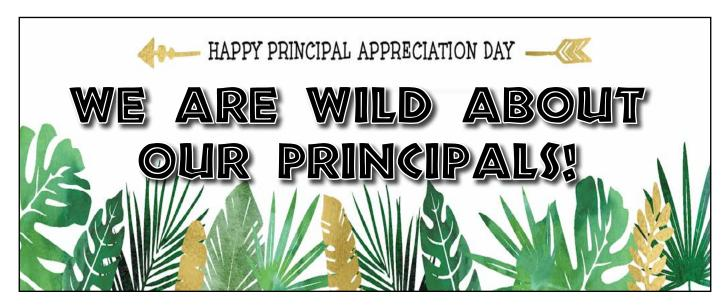
Principal Appreciation Day

Carlon Street

OUR PRINCIPALS ARE OUR TRUSTED GUIDES;







SAFARI ADVENTURE Presentation



Annimum manananan mananan mana **Action Crew:**

Recruit a school or community group to provide lunch for the principals. Here are some theme-related luncheon suggestions:

Sub sandwiches laid out in a snake

Monkey Chow – Banana Chips Beetle Wings – Lays Potato Chips Tree Roots - Pretzel Sticks Elephant Snacks – Peanuts

Zebra Cakes Animal Crackers



On the appreciation day: Present each principal with these items to take on their safari tour:

A safari hat Binoculars

Canteen

Water bottle

Action Crew. Recruit an A-Team student to serve as Steve Irwin, the Crocodile Hunter dressed in safari clothes.He is the safari tour guide of the safari cart with the principals in the back as the passengers.

Travel" around the cafeteria to each of the animals. They will stop at the animal and the driver will make a statement about the animal and the

Start the safari tour by saying "Lions and tigers and

And then say "now look through your binoculars and you will see the lion on your left. The lion is king of the jungle just like YOU are the king of our

Look, to the right and you willl see a zebra! They are white with black stripes. The stripes protect them in their habitat. And all zebras are different and unique just like YOU! We are going to stop here and observe them in their natural habitat

Look at that cheetah! It is the fastest land animal. It is built for speed and stamina. Just like YOU, YOU think fast to solve problems that arise and work fast to get us what we need.

Look at that giraffe! They stand tall and oversee all that is going on around them just like YOU as you oversee our school.

Over there you will see an elephant and her cub. Just like YOÚ, elephants are intelligent, nurturing and never forget all the good things that have happened at our school.

And over here you will see a monkey. Just like YOU, they are very social animals and like to gather in groups.

The driver ends the tour by letting everyone know it is time for the luncheon and invite the principals to sit down and eat.